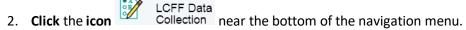


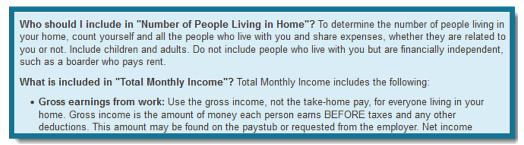
Enter LCFF Data in PowerSchool Parent Portal

Follow the steps below to enter Local Control Funding Formula (LCFF) data in the Parent Portal. This information is private and will not be used for any other purposes. Your child's school needs this information to help ensure it receives all the state funding it is entitled to. It will **not** affect your child receiving free meals at this school.

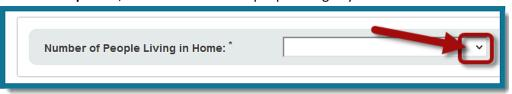
1. Sign in to PowerSchool Parent Portal: https://powerschool.sandi.net/



For **reference** on the LCFF page in the Parent Portal, the information shaded in blue provides help in determining the number of household members and what types of income to include.



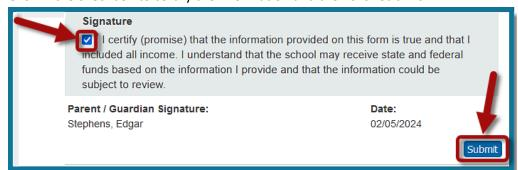
3. Click the dropdown, select the number of people living in your home.



4. **Click** the **radio button** next to the appropriate income amount for the household.



5. Click in the checkbox to certify the information and then click Submit.



6. If you have additional children attending eligible LCFF schools, click on their names in your Parent Portal and repeat steps 1-5.

For technical issues, please contact your school's LCFF Coordinator.